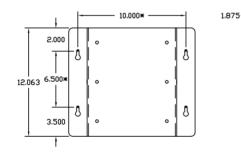
## **Technical Data Sheet**

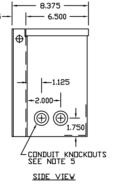


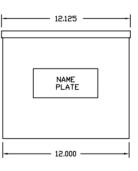
## Catalog No.N48GF2D-3

Winding Diagram - 14		
Ø DEGREE ANGULAR DISPLACEMENT		
H2 X2		
H1 - H3 X1 - X3		
PRIMARY H1 H4 H7 H9 H6 H3 H8 H5 H2		
x3 X2		
SECONDARY		
CONNECTIONS LINE LEADS		
H1, H2, H3		
H4, H5, H6		
H7, H8, H9 X1, X2, X3		

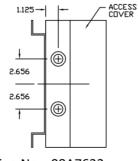


BACK VIEW





FRONT VIEW



Outline No: 08A7633

For reference only Subject to change without notice